INOXTREND

Nice & Go BASIC

NB-SP-004E



DESCRIPTION



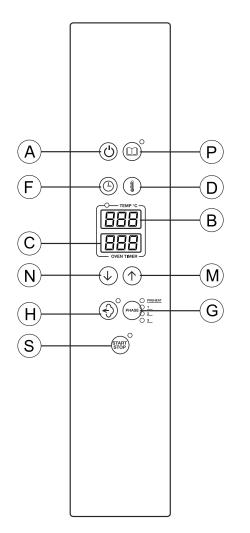
COOKING MODES AND FUNCTIONING

	Convection mode	Temperature range between 50 °C and 270 °C
(%=))	Convection with steam	Adjustable steam quantity
	Autoreverse	Automatic reversal of fan rotation
	Automatic programs	99 Automatic programs (3 phases + preheating)





CONTROL PANEL COMPONENT DESCRIPTION



Α	ON/OFF button	
В	Temperature display	
С	Time display	
D	Cooking chamber temperature selection	
F	Time selection	
G	Program's phases	
н	Steam quantity selection	
Μ	Increase value button	
Ν	Reduce value button	
Ρ	Automatic programs	
S	Start/stop button	

MANUFACTURING FEATURES

- Heating system located on the back side of the cooking chamber;
- Waterproof cooking chamber in stainless steel AISI 304;
- Cooking chamber with external welding;
- External covering panels made of satin stainless steel AISI 430;
- Base chassis made of stainless steel AISI 430;
- Heating elements made of stainless steel Incoloy 800;
- Thermal insulation of the cooking chamber in ceramics fibre;
- Cooking chamber fans made of stainless steel;



OPTIONAL ACCESSORIES

Code	Description
SCA-11-NB8	Stand
CRGA-08-NB	Tray slides
SCR-11-NB8	Stand with shelf
SCRG-11-NB8	Stand with shelf and tray-slides

Code	Description
SCAG-11-NB8 Stand with tray-slides	

DIMENSIONS

	OVEN	PACKAGE
Width	865 mm	900 mm
Depth (with door handle)	745 mm	770 mm
Height	565 mm	755 mm
Weight/Volume		65 kg/0.52 m ³

WATER SUPPLY

Water supply coupling	Ø ¾" gas
Water pressure	1.5 - 2.5 bar
Water hardness	4 - 12 °f = 40 - 120 ppm
Water conductivity	50 ÷ 2000 µS∕cm
Chlorine concentr. Cl2	< 0.2 mg/litre
Chloride concentration	<150 mg/litre
Water drain coupling	Ø 40 mm

POWER SUPPLY

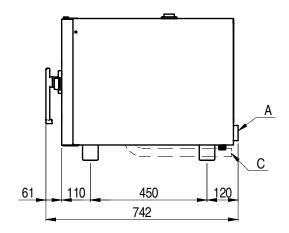
Model	NB-SP-004E
Power loading	6.5 kW
Chamber power	6.0 kW
Power of the motors	n° 2 x 240 W
Max. power loading	6.5 KW
Voltage	380 - 415 V 3N ~ 50/60 Hz
Absorbed current	11.0 A
Feed cable section	n° 5 x 2.5 mm²
Capacity	4 x 60x40 - 1/1 GN
Pitch between trays	75 mm

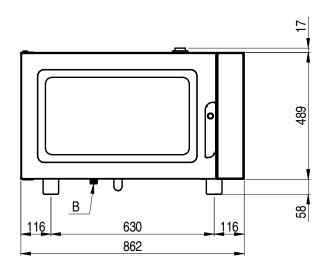
TECHNICAL SHEET

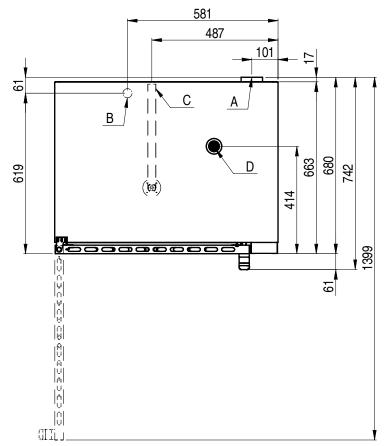
INOXTREND

Nice & Go BASIC

NB-SP-004E







A Electrical cables connection

B Water inlet Ø 3/4" gas

- C Water drain
- D Cooking chamber release valve